

# PUMP TYPE AL

This is a general specification leaflet; for specific applications not covered herein, contact Suntec.

The SUNTEC **AL** oil pump incorporates a blocking solenoid valve with in-line cut-off function.

### COMPATIBILITY

- Domestic oil, HVO, B30 (biofuel blend with the addition of 30% FAME, as defined in DIN SPEC 51603-6), kerosene.
- One or two-pipe system.

### PUMP OPERATING PRINCIPLE

The gear set draws oil from the tank through the built-in filter and transfers it to the nozzle line via the cut-off solenoid valve. A pressure regulating valve is used to dump all oil which is not required at the nozzle.

In two-pipe operation, the by-pass plug must be fitted in the return port, which ensures that the oil dumped by the regulating valve is returned to the tank and the suction line flow is equal to the gear set capacity.

In one-pipe operation, the oil which does not go through the nozzle line is returned directly to the gear inlet and the suction line flow is equal to the nozzle flow. In that case, the by-pass plug must be removed from the return port, and the return port sealed by steel plug and washer.

### Bleed

Bleeding in two-pipe operation is automatic (except for AL 20) : it is assured by a bleed flat on the piston.

For AL 20 in two pipe operation, and for all models in one-pipe configuration the plug of a pressure gauge port must be loosened until the air is evacuated from the system.

#### Cut-off

The solenoid valve of the AL pump is of the "normally closed" type and is situated in the nozzle line. This design ensures extremely fast response and the switching can be selected according to the burner operating sequence and is independent of motor speed.

When the solenoid is non-activated, the valve is closed and all oil pressurized by the gear set passes through the regulator to the suction or return line, depending upon pipe arrangement.

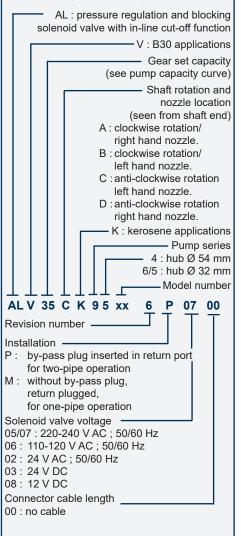
As soon as the solenoid is activated, oil passes to the nozzle line at the pressure set by the pressure regulating valve.

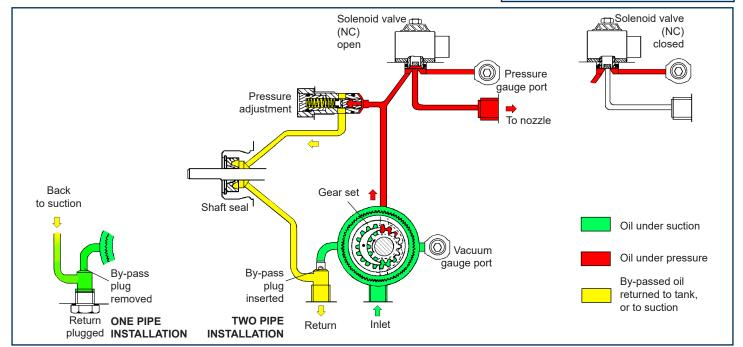


AL - 11 - Ed 19 - May 2021

#### PUMP IDENTIFICATION

(Not all model combinations are available Consult your Suntec representative)





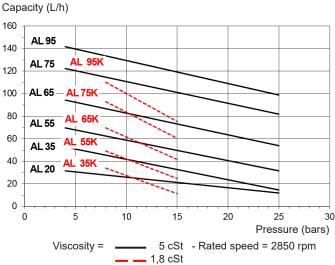
SUNTEC INDUSTRIES FRANCE - 1, rue Lavoisier - CS 60 102 - F-21603 LONGVIC Cedex - Tel. 33 (0)3 80 70 60 70 - Fax 33 (0)3 80 70 61 11- www.suntec.fr

## **TECHNICAL DATA**

General

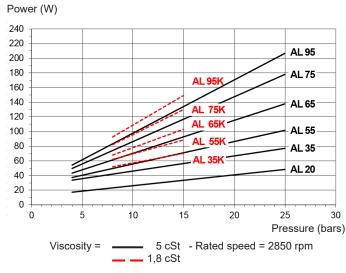
#### **Pump capacity**

Mounting	Lub mounting according to EN 225		
Mounting	Hub mounting according to EN 225.		
	(Flange mounting available on AL 75/	75K/95/95K models)	
Connection threads Inlet and return	cylindrical according to ISO 228/1. G 1/4		
met and return	(with facilities for conical sealing on re	avision 6 models)	
Nozzle outlet	G 1/8		
Pressure gauge port	G 1/8		
Vacuum gauge port	G 1/8		
Valve function	Pressure regulation.		
Strainer	open area : 6 cm² (AL 20/35/35K/55/5	55K/65/65K)	
	20 cm <sup>2</sup> (AL 75/75K/95/95	K).	
	opening size : 150 μm.		
Shaft	Ø 8 mm according to EN 225.		
By-pass plug	inserted in return port for two-pipe system	inserted in return port for two-pipe system ;	
	to be removed with a 4 mm Allen key for one pipe system.		
Weight	1,1-1,3 kg (depending on the model)		
Hydraulic Data			
Gear size	Nozzle pressure range*	Factory setting	
20/35/55/65/75	4-18, 8-15 or 4-25 bars@ 5 cSt	9 or 12 bars	
95	4-18 or 10-20 bars @ 5 cSt	12 bars	
35K/55K/65K/75K/95K	8-15 bars @ 1,8 cSt	12 bars	
	on request, refer to the specified range of		
Operating viscosity	2 - 12 mm²/s (cSt) for AL 20/35/55/65/75/95		
	1,25 - 12 mm²/s (cSt) for AL 35K/55K	/65K/75K/95K	
Oil temperature	0 - 60°C in the pump.		
Inlet pressure	2 bars max.		
Return pressure	2 bars max.		
Suction height	0,45 bars max. vacuum to prevent air	separation from oil.	
Rated speed	3600 rpm max.		
Torque (@ 45 rpm)	0,09 N.m (AL20)		
	0,10 N.m (AL 35/35K/55/55K) -	0,12 N.m (AL 65/65K)	
	0,14 N.m (AL 75/75K) -	0,20 N.m (AL 95/95K)	
Solenoid valve c	haracteristics	. ,	



Data shown take into account a wear margin. Do not oversize the pump when selecting the gear capacity.

#### **Power consumption**



### PUMP DIMENSIONS

Voltage

Consumption

Maximum pressure

Protection class

Coil Code\*

06/02/05

Certified

07

Pumps revision 4,6 - Hub mounting

TÜV Nr stamped on pump cover.

IP 54 according to EN 60529, when used with SUNTEC

220-240 or 110-120 or 24 V; 50/60 Hz

9 W max.

\* Refer to "Pump identification - solenoid coil voltage"

25 bars

Ambient temperature

0 - 60 °C

0 - 80 °C

connector cable.

Examples show "C" rotation and nozzle outlet.

